




New climatic and thermostatic chambers



acstestchambers.com





Angelantoni Test Technologies

stay ahead to meet the needs of the Industry of the Future, where

Internet Technology,

Remote Connections,

Communication & Networking

are the keywords for success.

ACS is proud to announce their newest and most innovative chamber series yet - **Discovery My**. Discover the brilliant and innovative design of Discovery My chambers featuring a new cutting-edge control system, based on the new **MyKratos™** S/W, which makes possible to manage and monitor the chamber from mobile and desktop devices using Wi-Fi, Ethernet, or mobile network connections. This line of chambers comes in both thermostatic (temperature only) and climatic (temperature and humidity) versions.

discovery New climatic and thermostatic chambers

discôvery is everywhere

Cutting-edge control software, allowing to **manage, monitor, assist the chamber** in any place at any time in multiple ways (WiFi, Ethernet, mobile network).

discôvery is versatile

Specific test outfits for the following applications: Battery Testing, Fast Cooling by LN2, Solar Simulation Test, Air Conditioning Unit.

discôvery is safety

Maximun safety of tests, thanks to door opening by **personal** codes and settable temperature limits.

discôvery is eco-friendly

Thanks to **Flower**[®] version, Discovery also works for the environment: **low energy consumption** for a sustainable future.

discôvery is everything

Full range of performances, matching all requirements from stability tests to the most severe stress screening applications.

discôvery

mykratos an intelligent Control System ready for the Future

Thanks to their hyper-connectivity, ACS test chambers can match current and future needs related to the new demands of the Industrial Internet of Things and Industry 4.0 for integrated, interconnected and communicating machines.

Embedded Control Software

MyKratos™ inside, to control monitor and assist the chamber. No additional hardware or software required

Free App

to fully manage the chamber via mobile devices (Google Play and Apple Store)

Easy remote access and control

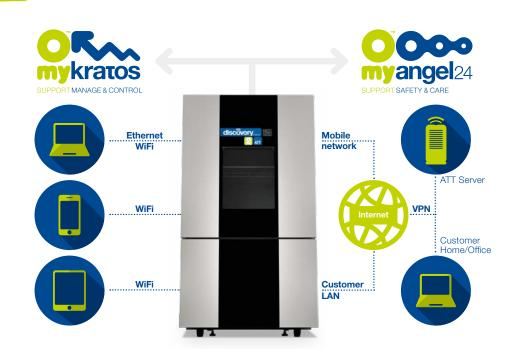
via integrated Wi-Fi / mobile network and Ethernet

Chamber Internal Cloud

for data storage

The chamber is equipped with a **PLC** (Programmable Logic Controller) for managing all the chamber's functions and safety interlocks. A special device **(Gu@rdian Evo)** controls the chamber via "mobile" devices, such as Tablets and Smartphones, or by establishing a remote Internet connection. The HMI system consists of an on-board panel **(Keykratos Evo)** and a remote control **(MyKratos™** including **MyAngel24™**) connected to the chamber.







All-in-one software: all functions in one application



MyKratos[™] control software makes it possible to manage, monitor and assist the chamber anywhere, at any time, in multiple ways (Wi-Fi, Ethernet, mobile network) via mobile and desktop devices. The chamber wireless (Wi-Fi) connection permits operation using tablets and smartphones (iOS 8 or Android 4.2.1 compatible). The operator interface can also be remotely accessed through a chamber connection to the client's LAN or via mobile network (on activation of a SIM card data). It includes the MyAngel24[™] remote-assistance system.

Main features

- Wi-Fi or Ethernet connection to the chamber
- Visualization and graphical analysis of measures and recordings
- Synoptic charts of the entire system
- Multilanguage support
- High configurability of chamber parameters
- Unlimited measures recording possibilities
- Program and Manual chamber operation modes
- Delayed start of a program
- Possibility to select more than one chamber from a single Tablet: secure access by means of multiple password levels
- Automatic notifications of event and alarms
- Archive manager for easy access to the stored recordings
- Possibility to send email notification
- Possibility to send SMS notification (SIM card required)
- Multi-chamber management







Check out our video about **MyKratos™** at **www.discoverymy.com**

Test program editor

- Unlimited possibilities for storing cycles of 350 segments delaying their execution
- Internal repetitions of 10 groups of segments up to 999 times each
- Possibility to upload, edit, export, and delete already existing cycles and recordings
- Graphic and numeric profile parameters data entry

Graphic functions (Graphic viewer)

- Live data update of measures on the charts
- Graphic charts or numeric table representation views on the monitor
- Graphic cursor for in-chart data measurements and evaluations
- Calculation of Measure Slopes and report generation.
- Enable/disable of chart display
- Zoom in, zoom out and scroll functions

Export function to convert the MyKratos™ log file into ASCII format (usable in Excel or other applications)

discovery

On-Board Panel Keykratos Evo



Full safety thanks to access through personal touch screen code

Operator Safety

It is possible to customize the temperature range for opening the door (the default range is between 0 and 60°C).

Personal Identification Number

A PIN code can be set to open the chamber and ensure maximum safety for the products being tested.



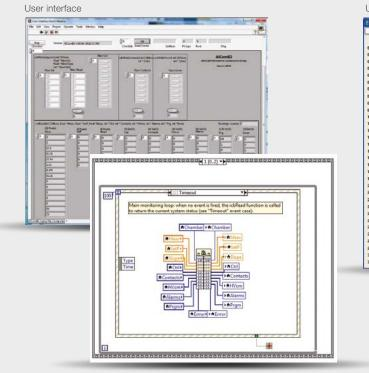


7

Additional S/W tools for an Easy Integration of Discovery My chambers in Test Labs

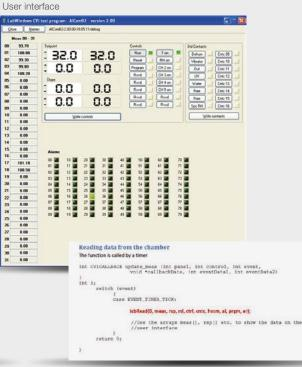
Communication drivers for an easy integration into customer-developed Serial or Ethernet based applications, (LabVIEW, LabWindows CVI, Microsoft.NET, Visual Basic 6, etc...) can be supplied on request. The drivers come with a set of examples written in Visual Basic 6, LabView, LabWindows CVI, VB.NET, and permit total interaction with Discovery My chambers, for both reading and writing. Our communication protocol - ModBUS RTU for serial or Fetch/write for Ethernet communication, can be supplied to allow any chamber connection using the customer's own programming languages and operating systems.

Example program LabVIEW



Development environment

Example program LabWINDOWS CVI



Development environment



Remote Assistance System



MyKratos[™] software includes the innovative ACS remote-assistance system MyAngel24[™], operating via mobile network wireless connection, complete with SIM card. This makes it possible to access the operator interface remotely via VPN and send SMS notifications Cabled connection is also available, via customer's LAN.

N.B.: MyAngel24[™] activation on demand

CQ Diagnostics

With **MyAngel24**TM, the climatic chambers stay connected to the remote server 24 hours a day, monitoring running conditions in order to guarantee faster and more efficient service and maintenance activities.

The advantages

MyAngel24[™] is Intelligent

communicating with our technicians, making easier to schedule maintenance activities.

MyAngel24[™] is Independent

updating the software and PLC program by remote.



With **MyAngel24**[™], you can stay in contact with the climatic chamber whenever you want and wherever you are, accessing its control panel from any web browser.



MyAngel24[™] uses the highest security standards available for authentication, secure connection, data encryption and storage. Moreover, you can suspend or limit the data sent to the central server for security reasons during one or more test sessions.

MyAngel24[™] is Easy no need for third party software installation.

MyAngel24TM

is Everywhere

accessible whenever and wherever you are, from any device with an internet connection and a simple web browser. MyAngel24[™] is Functional saving parameters, performance, SW settings and updates.

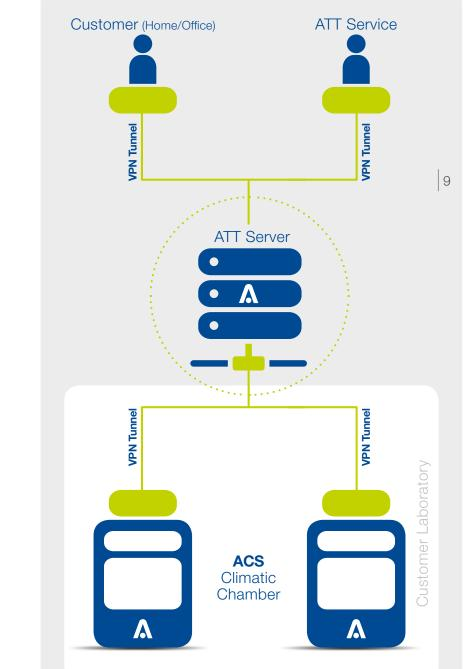
MyAngel24[™] is Secure

with 100% protection for data transfer and system access authentication.



Hardware and software infrastructure

4 simple steps for assistance and complete remote control



The remote server

located at Angelantoni headquarters (in Massa Martana, Perugia) hosts the database for data storage and acquisition.

The climatic chamber

is equipped with an electronic device functioning as an integrated system, allowing for connection to the remote server.

The remote connection

is created by connecting the climatic chamber to the VPN by mobile network, or on request by Ethernet connection to an enabled company LAN.

The company network connection

can be set up through a web browser, with access regulated according to a hierarchy of authentication privileges.

The connection between the climatic chamber and the remote ACS system is managed by a device with integrated VPN technology. The client establishes a secure VPN connection between the chamber and the ACS server, using a unique certificate provided by Angelantoni. The user will see the connection appear as a private network, with all communications encrypted in order to guarantee protection for sensitive data.

discôvery







discovery

discôvery is everything.

Universal Use

- 1) for Temperature only version add the suffix T
- 2) $\tau =$ +4°C/+94°C for continuous test
- measured at 1 m distance in front of the unit in 1,6 m height,free field measurement
- 4) according to IEC 60068-3-5 and IEC 60068-3-6
- The performance data refer to +22°C ambient temperature, 400V nominal voltage, without specimen

12

	MODEL ¹	DM340 (C)	DM600 (C)	DM1200 (C)	DM1600 (C)
Useful capacity (I)		337	553	1076	1439
Internal dimensions approx. (mm)	Width	601	850	1000	1000
	Depth	810	730	1130	1510
	Height	694	892	953	953
External dimensions approx. (mm)	Width	919	1124	1278	1278
	Depth	1786	1768	2222	2600
	Height	1765	2049	2111	2111
Temperature range (°C)	Basic	-40+180	-40+180	-40+180	-40+180
	C model	-75+180	-75+180	-75+180	-75+180
Temperature fluctuation (K)		±0.1±0.3	±0.1±0.3	±0.1±0.3	±0.1±0.3
Temperature changing rate Heating ⁴⁺⁵	Basic (-40/+180°C)	4,5K/min	4,5K/min	4,5K/min	3,5K/min
	C model (-70/+180°C)	4,5K/min	4,5K/min	4,5K/min	3,5K/min
Temperature changing rate Cooling ⁴⁺⁵	Basic (+180/-40°C)	3K/min	4,5K/min	3,3K/min	2,7K/min
	C model (+180/- 70°C)	2,3°C/min	4K/min	2,3K/min	2K/min
Humidity range (%) $(\tau=-3/+94^{\circ}C)^{2}$		1098	1098	1098	1098
Temperature range for climatic test (°C)		1095	1095	1095	1095
Humidity fluctuation (%)		±1±3	±1±3	±1±3	±1±3
Maximum thermal Load (W) 5	Basic T=+25°C	2300	4500	4500	4500
Maximum thermal Load (W) ⁵	C model T=+25°C	1500	3000	3000	3000
Rated power (kW)	Basic	7	10,5	13	13
	C model	8	13	15	15
Rated current absorption (A)	Basic	11	19	24	24
	C model	13	25	28	28
Weight (kg)	Basic	665	875	1070	1400
	C model	720	990	1170	1500
Sound pressure level dB(A) ³	Basic	56	61	61	61
	C model	60	63	63	63
Supply voltage (Vac)			400V ±10%/5	0Hz/3 + N + G	

	MODEL	DM340 E	DM600 E	DM1200 E	DM1600 E
Useful capacity (I)		337	553	1076	1439
Internal dimensions approx. (mm)	Width	601	850	1000	1000
	Depth	810	730	1130	1510
	Height	694	892	953	953
External dimensions approx. (mm)	Width	919	1124	1278	1278
	Depth	1786	1768	2222	2600
	Height	1765	2049	2111	2111
Temperature range (°C)		-20+180	-20+180	-20+180	-20+180
Temperature fluctuation (K)		±0.1±0.3	±0.1±0.3	±0.1±0.3	±0.1±0.3
Temperature changing rate Heating ⁴⁺⁵	(0/+100°C)	1,5K/min	1,5K/min	1,5K/min	1,5K/min
Temperature changing rate Cooling ⁴⁺⁵	(+100/0°C)	1,5K/min	1,5K/min	1,5K/min	1,5K/min
Humidity range (%) $(\tau=-3/+94^{\circ}C)^{2}$		1098	1098	1098	1098
Temperature range for climatic test (°C)		1095	1095	1095	1095
Humidity fluctuation (%)		±1±3	±1±3	±1±3	±1±3
Maximum thermal Load (W) ⁵	T=+25°C	600	850	850	900
Rated power (kW)		7	10,5	13	13
Rated current absorption (A)		11	19	24	24
Weight (kg)		665	875	1070	1400
Sound pressure level dB(A) ³		56	61	61	61
		400V ±10%/50Hz/3 + N + G			

Stability test

2) $\tau =$ +4°C/+94°C for continuous test

- measured at 1 m distance in front of the unit in 1,6 m height,free field measurement
- 4) according to IEC 60068-3-5 and IEC 60068-3-6

 The performance data refer to +22°C ambient temperature, 400V nominal voltage, without specimen



Stress Screening

- 2) $\tau {=} +4^{\circ}\text{C} {/}{+}94^{\circ}\text{C}$ for continuous test
- measured at 1 m distance in front of the unit in 1,6 m height,free field measurement
- 4) according to IEC 60068-3-5 and IEC 60068-3-6
- The performance data refer to +22°C ambient temperature, 400V nominal voltage, without specimen

	MODEL	DM340 (C) ES	DM600 (C) ES	DM1200 (C) ES
Useful capacity (I)		337	553	1076
Internal dimensions approx. (mm)	Width	601	850	1000
	Depth	810	730	1130
	Height	694	892	953
External dimensions approx. (mm)	Width	919	1124	1278
	Depth	1786	1768	2222
	Height	1765	2049	2111
Temperature range (°C)	Basic	-40+180	-40+180	-40+180
	C model	-75+180	-75+180	-75+180
Temperature fluctuation (K)		±0.5±1	±0.1±0.3	±0.1±0.3
Temperature changing rate Heating ⁴⁺⁵	Basic (-40/+180°C)	8K/min	6K/min	6K/min
	C model (-70/+180°C)	8K/min	6K/min	6K/min
Temperature changing rate Cooling ⁴⁺⁵	Basic (+180/-40°C)	5K/min	6,5K/min	7K/min
	C model (+180/-70°C)	5,5K/min	5,5K/min	5K/min
Humidity range (%) $(\tau=-3/+94^{\circ}C)^2$		1098	1098	1098
Temperature range for climatic test (°C)		1095	1095	1095
Humidity fluctuation (%)		±1±3	±1±3	±1±3
Maximum thermal Load (W) ⁵	Basic T=+25°C	4500	4500	4500
	C model T=+25°C	3000	3000	3000
Rated power (kW)	Basic	9,9	13,4	20
	C model	12	16,2	24,2
Rated current absorption (A)	Basic	17	24	35
	C model	21	29	42,5
Weight (kg)	Basic	820	985	1180
	C model	904	1090	1280
Sound pressure level dB(A) ³	Basic	58	63	64
	C model	63	66	68
Supply voltage (Vac)		400	V ±10%/50Hz/3 + N	+ G

Severe Stress Screening

1) for Temperature only version add the suffix T

2) $\tau = +4^{\circ}\text{C}/+94^{\circ}\text{C}$ for continuous test

 measured at 1 m distance in front of the unit in 1,6 m height,free field measurement

4) according to IEC 60068-3-5 and IEC 60068-3-6

 The performance data refer to +22°C ambient temperature, 400V nominal voltage, without specimen

	MODEL ¹	DM250 C10 (15) ESS	DM500 C10 (15) ESS	DM1000 C10 (15) ESS	DM1400 C10 (15) ESS
Useful capacity (I)		255	438	1040	1368
Internal dimensions approx. (mm)	Width	601	850	1000	1000
	Depth	615	580	1020	1342
	Height	692	890	1020	1020
External dimensions approx. (mm)	Width	888	1137	1287	1287
	Depth	2080	2058	2512	2891
	Height	1777	2060	2190	2190
Temperature range (°C)		-75+180	-75+180	-75+180	-75+180
Temperature fluctuation (K)		±0.5±1	±0.5±1	±0.5±1	±0.5±1
Temperature changing rate Heating ⁴⁺⁵	C 10 ESS (-70/+180°C)	10K/min	10K/min	10K/min	10K/min
	C 15 ESS (-70/+180°C)	15K/min	15K/min	15K/min	15K/min
Temperature changing rate Cooling ⁴⁺⁵	C 10 ESS (+180/-70°C)	10K/min	10K/min	10K/min	10K/min
	C 15 ESS (+180/-70°C)	15K/min	15K/min	15K/min	15K/min
Humidity range (%) $(\tau=-3/+94^{\circ}C)^2$		1098	1098	1098	1098
Temperature range for climatic test (°C)		1095	1095	1095	1095
Humidity fluctuation (%)		±3±5	±3±5	±3±5	±3±5
Maximum thermal Load (W) ⁵	C 10 ESS T=+25°C	6000	7000	8000	8000
	C 15 ESS T=+25°C	8000	8000	9000	9000
Rated power (kW)		20,6	30,5	45,3	57,1
Rated current absorption (A)		40	52	85	104
Weight (kg)		1070	1225	1500	1670
Sound pressure level dB(A) ³		69	74	76	76
Supply voltage (Vac)		400V ±10%/50Hz/3 + N + G			

discôvery

discôvery

Flower[®] patented technology allows to reduce energy consumption and minimize environmental impacts.

Energy Consumption

Up to 70% reduction of energy consumption can be assured during the stabilization and transition phases due to a unique and "patented system" which includes:

1. an inverter that controls compressor speed and allows the adaptation of compressor power to different working needs.

2. a "cold sink" to increase the cooling efficiency.

Noise Level

Up to 50% sound pressure reduction is obtained due to:

fower

- 1. an inverter on the compressor which reduces the rotation speed according to working conditions
- an automatic control system that reduces condenser blower rotating speed according to ambient temperature and cooling power.

	MODEL	FM340 (C)	FM600 (C)	FM1200 (C)	
Useful capacity (I)		337	553	1076	
Internal dimensions approx. (mm)	Width	601	850	1000	
	Depth	810	730	1130	
	Height	694	892	953	
External dimensions approx. (mm)	Width	919	1124	1278	
	Depth	1786	1768	2222	
	Height	1765	2049	2111	
Temperature range (°C)	Basic	-40+180	-40+180	-40+180	
	C model	-75+180	-75+180	-75+180	
Temperature fluctuation (K)		±0.1±0.3	±0.1±0.3	±0.1±0.3	
Temperature changing rate Heating ⁴⁺⁵	Basic (-40/+180°C)	4,5K/min	6K/min	6K/min	
	C model (-70/+180°C)	4,5K/min	6K/min	6K/min	
Temperature changing rate Cooling without the "cold sink" ⁴⁺⁵	Basic (-40/+180°C)	3K/min	4,5K/min	4K/min	
	C model (-70/+180°C)	2,3K/min	4K/min	3K/min	
Temperature changing rate Cooling with the "cold sink" ⁴⁺⁵	Basic (-40/+180°C)	6K/min	6,5K/min	7K/min	
	C model (-70/+180°C)	3,8K/min	5,5K/min	5K/min	
Humidity range (%) $(\tau = -3/+94^{\circ}C)^{2}$		1098	1098	1098	
Temperature range for climatic test (°C)		1095	1095	1095	
Humidity fluctuation (%)		±1±3	±1±3	±1±3	
Maximum thermal Load (W) ⁵	Basic T=+25°C	2300	4500	4500	
	C model T=+25°C	1500	3000	3000	
Rated power (kW)	Basic	6,9	13,4	20	
	C model	8,4	16,2	24,2	
Rated current absorption (A)	Basic	12,5	24	35	
	C model	15	29	42,5	
Weight (kg)	Basic	780	985	1180	
	C model	830	1090	1280	
Sound pressure level dB(A) ³	Basic	58	63	64	
	C model	63	66	68	
Sound pressure level at steady cond. dB(A) ³	Basic	54	56	59	
	C model	56	60	63	
Supply voltage (Vac)		400V ±10%/50Hz/3 + N + G			

2) $\tau {=} +4^{\circ}\text{C} {/} {+} 94^{\circ}\text{C}$ for continuous test

3) measured at 1 m distance in front of the unit in 1,6 m height, free field measurement

4) according to IEC 60068-3-5and IEC 60068-3-6

5) The performance data refer to +22°C ambient temperature, 400V nominal voltage, without specimen





A made-to-measure outfit for every test.



The chamber can be used either stand-alone or for conditioning an external test box connected by means of flexible pipes. A special lamp array located on the top of the chamber makes it possible to meet the main solar simulation standards, such as DIN 75220, IEC 60068-2-5, ISO 9022-9, VDA 230-219.



Permits accelerating the rate of cooling down to the lowest temperature limits, increasing the severity of the test.



A set of dedicated options is now available for this specific market. Gas detection, fire extinguisher and overpressure valves: all devices have been optimized in accordance with the EUCAR Hazard Leves so as to create a standard for safety analyses.

discovery

Further customise your **discôvery**

Discovery chambers come with a wide range of included accessories





2

5

6



Options

- Additional portholes
- UV lamp 2
- Handling port hole (available for models from 500 litres up) 3
- Internal shelves
- Water condenser
- Reinforced floor
- Capacitive probe
- Notch
- Set of no.4 analogic inputs
- Set of no. 4 PT100 inputs
- Set of no. 4 PT100 probes
- Set of no. 8 auxiliary contacts
- No break power unit for PLCTemperature extension
- to +200°C

 Air fan motor speed adjustment
- Air flow booster
- Specimen switching off in case of chamber alarm
- Compressed air dehumidification kit
- T e RH analogic retransmission
- Surface cleaning set
- Tablet



Through holes Ø 80 and 150mm. For electrical, mechanical, and hydraulic connections inside and outside





surfaces. Handling hole

Ø 125 mm. Located on the door, it allows the samples handling.



- 1. Standard working range
- 2. For limited periods
- 3. Dew point extension -40°C (Optional)

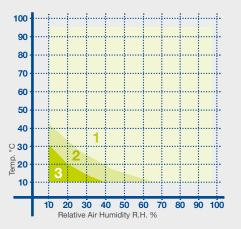






up to 500 kg.

Notch 70x50(h) mm. Ideal for complex connections to the sample.



condenser Ideal for test areas without air conditioning.

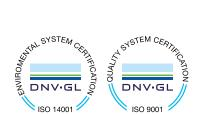
Water cooled

17





Angelantoni Test Technologies, owned by the **Angelantoni Group**, is the only company capable of offering a comprehensive range of environmental test chambers - **ACS** branded - for a great variety of applications, thanks to the expertise and technical knowhow of its teams of experts. Innovation, flexibility and organization have always been the keys to success for ACS, world-famous since 1952 also for its high-tech test equipment such as Thermal High Vacuum Chambers for Aerospace applications and Calorimeters.



Angelantoni Test Technologies Località Cimacolle, 464 06056 Massa Martana (Pg) - Italy Tel. +39 075.89551 (a.r.) Fax +39 075 8955200 info@acstestchambers.it





© Angelantoni Test Technologies Srl - All rights reserved



Subsidiaries Ofterdingen, GERMANY info@att-umweltsimulation.de

> Noida, INDIA info@attindia.in

Beijing, P.R. CHINA info@attasiapacific.com



٨٢

Angelantoni Test Technologies Loc. Cimacolle, 464 - 06056 Massa Martana (Pg) - Italy Tel. +39 075.89551 (a.r.) - Fax +39 075 8955200 info@acstestchambers.it

www.att-testing.com www.acstestchambers.com

EN